OPERATION: SAVE THE PLANET OBJECTIVE: DESIGN A CLIMATE ACTION HERO UNIFORM




Secret W.O.W Agent, Congraturitos! You've accepted the call to become a Planet Protector! Your first objective is to create your own top secret Planet Protector super hero identity, complete with a name and a uniform design. Come up with your super hero name and draw a sketch of Climate Action Hero Uniform in the box below.

super hero name and draw a sketch of Climate Action Hero Uniform in the box below.		
MY CLIMATE ACTION HERO NAME	is:	
WORLD ORGANIZATION OF WOWLZERS		
FOR W.O.W. EYES ONLY (6)(6)		

OPERATION: SAVE THE PLANET OBJECTIVE: BUILD YOUR CLIMATE ACTION HERO UNIFORM

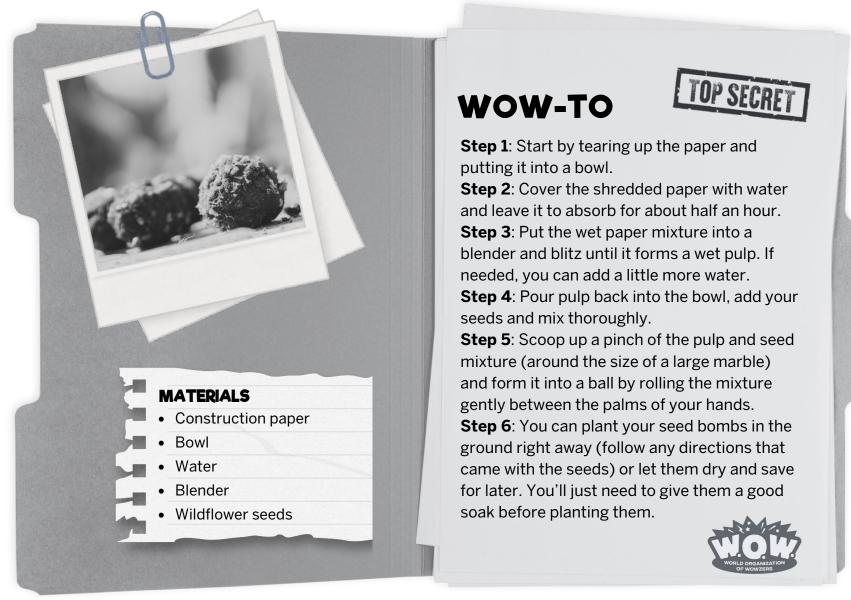


Splendid design skills, W.O.W. Agent! Now it's time to spring into action. Scour your home for reusable materials to bring your design for your Climate Action Hero uniform to life! Transform an old egg carton into a pair of goggles! Turn empty plastic bottles into a jetpack! The possibilities are endless! Once you're done building, draw the recycled materials you reused for your uniform into the recycling bin below. Then, jot down your observations and learnings. What other ways can you re-use everyday items, like plastic water bottles and notebook paper, to create new WOWs?



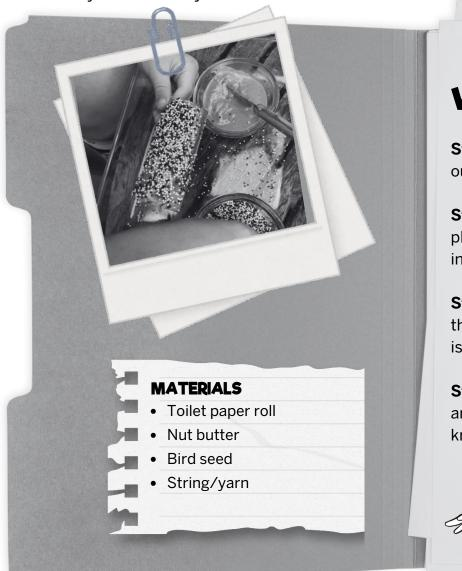
OPERATION: SAVE THE PLANETOBJECTIVE: PROTECT OUR POLLINATORS

W.O.W. Agent, now that you have your official Climate Action Hero Uniform, you can proceed to the next objective... protecting our pollinators! Follow the instructions below to create your own Seed Bombs to make plants grow in your own backyard! By planting seed bombs, you're helping protect the seeds retain water for germination, helping them grow up to be healthy and strong flowers that provide habitats and food for our favorite fuzzy pollinators!



OPERATION: SAVE THE PLANET OBJECTIVE: FEED THE BIRDS

Your next objective, W.O.W. Agent, is to harness your Planet Protecting super powers to feed our birds! Birds are environmental super heroes (and not just because they fly!) Birds do a lot of heavy lifting for protecting and spreading seeds! By giving them the food they need, we can help fuel a whole ecosystem! Learn how to re-use your empty toilet paper tubes to create your own backyard birdfeeder!



WOW-TO



Step 1: Slather some nut butter all over the outside of the toilet paper roll.

Step 2: Pour about a cup of birdseed onto a plate and roll the nut butter covered toilet roll in the bird seed. Roll until completely covered.

Step 3: Thread about a foot of string through the tube and tie together to make a loop. This is how you will hang the bird feeder.

Step 4: Hang your feeder in your favorite tree and wait for some hungry visitors... who knows? Agent Reggie might even stop by!





OPERATION: SAVE THE PLANET OBJECTIVE: KEEP ON WOWING THE PLANET

W.O.W. Agent, excellent job fulfilling your objectives for Operation: Save the Planet! You created your own Climate Action Hero identity, planted new seeds, and protected our planet's precious pollinators! Because of your hard work, more more WOW will be spread! But the WOW doesn't stop here, W.O.W. Agent! There are so many ways you can continue to be a Planet Protector year long. Below are some ways to continue the fight against climate change and protect our planet!

OPERATION:

SAVE THE SINKS

Use your super powers to turn off your sink when you brush your teeth!

OPERATION:

POWER DOWN

Don't forget to unplug your unused devices in your super hero lair!

OPERATION:

COMPOST IT

Send compostable food scraps (like fruit peels and egg shells) on a mission to feed the soil!

OPERATION:

LAST STRAW

Add a reusable straw to your planet-saving tool kit, to help reduce your single-use plastic usage!

OPERATION:

TO THE BIKE-MOBILE

When making short trips, consider biking to your destination instead of driving!

OPERATION:

LOOK FOR THE SIGNAL

Before tossing an item, look for the recycling "signal" on the bottom. Then, toss it in the right bin!